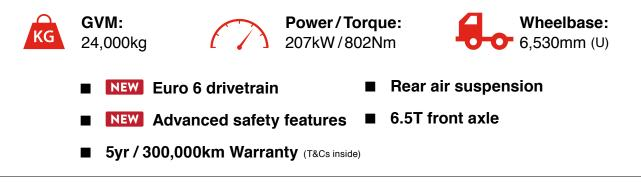
FIGHTER FN2428 EURO 6 · 6x4 · ALLISON AUTO







SPECIFICATIONS - FIGHTER FN2428 LWB EURO 6

MODEL

6x4 FN2428U	6 SP.	AUTO

AIR SUSP.

FN64FU6RFAJ

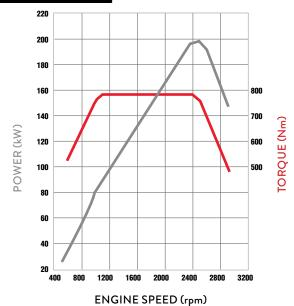
WHEELBASE (mm) 6,530 **GVM (kg) (optional)** 24,000 (18,000) GCM (kg) N/A

-	N	9	ĸ	-

Engine Version	FUSO 6M60-CAT6 Diesel
Configuration	6 Cyl. In-line OHC, 4-Valve
Туре	Variable Geometry Turbo Charged Air to Air Intercooler
Displacement	7.5 litre (7545cc)
Power ECE Nett	199kW @ 2500rpm
Torque ECE Nett	785Nm @ 1100-2400rpm
Power (JIS Gross)*	207kW (281ps) @ 2500rpm
Torque (JIS Gross)*	802Nm(592lbft) @ 1100-2400rpm
Maximum Engine Speed (rpm)	2900
Compression Ratio	16.0:1
Cooling System / Oil Cooler	Watercooled with Electronically Controlled Viscous Fan, 23L capacity. Engine oil cooler
Air Cleaner	Paper Element Type with Restrictor Indicator. Vertical Intake Mounted on Clean Air Side (RH)
Cold Start Preheat	Standard
Emission Control	Selective Catalytic Reduction (SCR + DPF)
Emission Level	EURO 6
*Calaulated	

*Calculated

6M60-CAT6



FUEL

Injection System	DENSO Common Rail System Electronically Controlled Direct Injection
Fuel Tank	Rectangular Alloy Tank with Locking Cap
Fuel Capacity (L)	400
AdBlue Exhaust Fluid Capacity (L)	49

ELECTRICAL

Voltage	24V Negative Earth
Alternator Capacity	24V-80 amp
Battery Specification	Heavy Duty 2 x 12V, 100Ah/20hr

TRANSMISSIO	N		
Version	Allison Automatic MD3500 (M100A6)		
Type/Speeds	6 Speed		
Features	Generation 5 Control Systems		
Ratios	1st: 4.593 5th 0.749 2nd: 2.257 6th 0.651 3rd: 1.535 Rev. 4.999 4th: 1.000 1000		
Torque Convertor/Stall Torque Ratio	TC415/2.35		
Automatic Transmission Fluid Cooling	2 Chassis Mounted Coolers (LH and RH Side)	2 Chassis Mounted Coolers (LH and RH Side)	
PTO Opening	4 o'clock and 8 o'clock		
PROPELLER SH	HAFT		
Туре	P140 / P8		
Universal Joint	Needle Roller		
FRONT AXLE			
Axle	FUSO F650T "I" Beam		
Design Capacity (kg)	6,500		
Max Operating Capacity (kg)			
FRONT SUSPE			
Туре	Taper Leaf with Double Acting Shock Absorbers		
Size (mm)	1400 x 80 Leaves		
REAR AXLE			
Туре	Full Floating Hypoid, Tandem Drive with Inter-Axle Diff Lock		
Axle Version	FUSO D10HT / 10H		
Design Capacity (kg)	21,600		
Max Operating Capacity (kg)	18,000		
Ratio	5.857		
REAR SUSPEN	SION		
Туре	Air Suspension		
	Trailing Arm with Air Dump Control and Double Acting Shock Absorbers & CLCS, Air Spring - 2 x 250mm dia. per axle		
	CLCS: Chassis Level Control System, Electronic height control of air suspension via steering wheel, 2 memory postions	W	
STEERING			
Power Assisted	Tilt / Telescopic Adjustable Steering Wheel		
BRAKES			
Туре	Full Air, Dual Circuit, FUSO Taper Roller, Automatic Brake adjustment, ABS		
ASR (Traction Control)	Yes (Not available on auto model)		
Size Front / Rear (mm)	410 x 150 / 410 x 200		
Park Brake	Rear Wheel Spring Actuated		
Auxiliary	Exhaust Brake		
Compressor	Water Cooled, 340cc Single Cylinder with Air Dr	ye	

SPECIFICATIONS - FIGHTER FN2428 LWB EURO 6

WHEELS AND TYRES

Wheels	10, Steel 22.5 x 8.25" ISO 10 Stud
Tyre Size (all)	275 / 70R22.5
Spare Tyre Carrier	Not provided
CHASSIS	
Туре	Reinforced Parallel Channel
Size (mm)	280 x 90 x 8.0
Width (mm)	841

INSTRUMENTS

Gauges	Speedo, Tacho, Air Pressure, Fuel, Ad Blue
Multi-Information Display (accessed from steering wheel buttons)	Hour Meter, Tripmeter, Outside Temp, Digital Speedo, Advanced Safety Systems control/warning, Water Temp, Fuel Consumption/Range, Cruise Control, DPF Information, Warning Lamps, Service Indicators, Oil Level, Alarm clock
Steering wheel controls	Audio / Phone/ Cruise control/ Multi-Information Display menu, Air suspension height, Idling speed adjustment

STANDARD FEATURES

Driving	Electric Windows, Keyless Central Locking, Fluorescent Cabin Lamp, Interior Reading Lamps, Engine Idle Speed Control
Storage	Centre Storage Console, Rear Bunk Storage Pocket, Dash Storage Tray 2 DIN Glove Compartment, 1 Single & 1 Double DIN Slot for Accessories, Overhead Storage Pocket with Lid, RH Door Storage Pocket, Cup Holders (4)
Cab Cooling/Heating	Air Conditioner / Heater / Demister
Accessory Power	24V Accessory Power Outlet

CAB FEATURES

Туре	All Steel Forward Control, Manual Tilt 44 deg.	
Mounting	Hydroelastic Susp. 4 Point	
Colour	Natural White (W31)	
Interior	Fully Trimmed + Heavy Duty Vinyl on floor	
Door	90 degree Opening Angle	
Seat (driver)	ISRI Air Susp. + Auto Levelling, Height, Tilt, Lumbar, Bolster + Dampening Adjust, Integral Headrest and Fabric Trim	
Seats (passenger)	Centre: Low Back with Fabric Trim and Forward Folding. Far Passenger: Fixed Base with Reclining Seat Back, Integral Headrest and Fabric Trim	
Seating Capacity	3	
Cab: External	Roof Mounting Points (max. static load 50kg), Front End-Outline Marker Lamps	

OPTIONS

Additional Cameras for Media Unit (up to 4), Truck Specific GPS Navigation, Reverse Sensors, Tyre Pressure Monitoring System (up to 36 tyres)

SERVICE INTERVALS

20,000km or 12 month full service intervals, depending on application/use.

SAFETY FEATURES

ACTIVE SAFETY FEATURES	SYSTEMS	
Electronic Stability Control	Yes	
Active Emergency Braking System	Yes	
Lane Departure Warning System	Yes	
Active Attention Assist	Yes NEW	
Active Side Guard Assist	Yes NEW	
САВ		
Structure	Reinforced, Side Door Intrusion Beams, Transom Window and Rear Quarter Glass, Front Underrun Protector Beam NEW	
Airbags	Driver Air Bag and Seat Belt Pre-tensioner	
Seatbelts	2 ELR Lap Sash, 1 Lap in centre seat	
Steering Wheel	Energy Absorbing, Tilt / Telescopic Adjustable	
Headlamp Auto Sensing	Halogen 2 x 70W / 75W NEW	
Day Time Running Lights	Yes NEW	
Fog Lamps	Yes NEW	
Rearview Mirrors	Remote Control / Heated with separate convex Spotter (Both Sides)	
Wipers	Auto Sensing NEW	
Keyless Central Locking + Immobiliser	Yes	
6.2" Touchscreen Media Unit	AM/FM/DAB + USB + AUX, Apple Carplay / Android Auto, Wi-Fi enabled, Bluetooth, 32GB storage, HD Infrared Reverse Camera	
Connectivity	FMS CANBus Connector, NEW ASAM Sensor Actuator Module	
CHASSIS		
Speed Limter (100km/hr factory Set)	Yes (adjustable by FUSO dealer)	
Cruise Control	Yes	
Exhaust Brake	Yes	
Anti-Lock Brakes (ABS)	Yes	
Traction Control (ASR)	Yes	
Reverse Warning Buzzer	Yes	

WARRANTY

5 years / 300,000km cover

Simply have your vehicle serviced at an authorised FUSO Service Centre, at the recommended servicing intervals, and you are covered by an additional 2 year / 150,000km FUSO warranty on top of the first 3 years / 150,000km. That's a total of 5 years / 300,000km cover. Refer to terms and conditions in the FUSO warranty booklet for full details.

PERFORMANCE

Turning Circle (kerb to kerb - metres)	21.8
Electronically Speed Limited to (km/hr):	100
Engine Speed (rpm) at 90km/hr (top gear)	1,970
Gradeability at Rated GVM (theoretical)*	38%

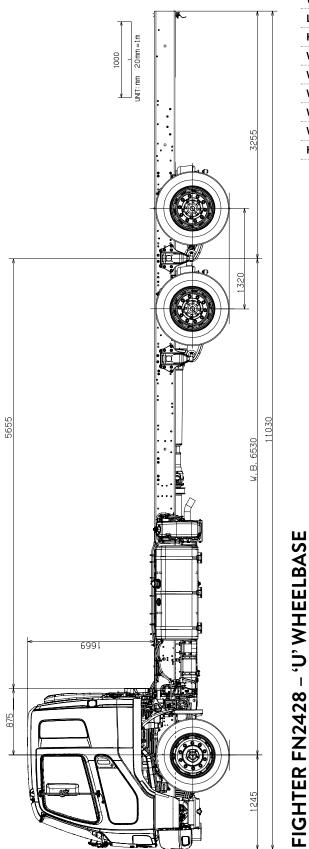
 ${}^{*} Theoretical performance only. Actual performance may vary under different conditions$

KERB WEIGHTS AND MAX AXLE LOADS (kg)

		Vehicle Ratings**		Max Axle Loadings**		Kerb Weights*		
Model		GVM	GCM	Front	Rear	Front	Rear	Total
6x4 FN2428U 6 Sp. Auto Air Susp.	FN64FU6RFAJ	24,000	N/A	6,500	18,000	3,265	3,630	6,895
6x4 FN1828U 6 Sp. Auto Air Susp.	FN64FU6RFAJ(D)	18,000	N/A	6,500	18,000	3,265	3,630	6,895

* Weights (est.) includes 10L fuel and spare wheel and are subject to 2.5% variation (+/-) ** Vehicle ratings and max axle loadings may be limited by local regulations.

SPECIFICATIONS - FIGHTER FN2428 LWB EURO 6



DIMENSIONS (mm)

Wheelbase	6,530
Length Overall	11,030
Height Overall	2,630
Width Overall	2,470
Width Rear Axle	2,470
Width Front Track	1,925
Width Rear Track	1,850
Width Frame	841
Height Frame at Rear Axle	A/sus = 967 inflated

Scale = 1:50 (20mm = 1 metre). This scale is accurate when used on the original spec sheet, be aware that enlarging these illustrations can alter the scale and cause incorrect measurements. Fuso New Zealand and its authorised dealers always recommend customers seek professional advice from independent sources before commencing any engineering activities.

A policy of continual improvement means that specifications detailed in this brochure are subject to change without notice. Contact your authorised Fuso dealer to confirm current specifications. Fuso is a registered trademark of Mitsubishi Fuso Truck & Bus Corporation. Copyright © Fuso NZ (2021)

